









An Unrivaled Address

Located on Dublin's Georgian Mile and designed by the internationally acclaimed Grafton Architects and O'Mahony Pike Architects, Fitzwilliam 28 is a statement building in the City Centre which offers potential tenants the opportunity to occupy a modern, ESG quality office in an historic Dublin location.

Available by way of sublet, the first and second floors of Fitzwilliam 28 can accommodate requirements from 20,862 to 45,878 sq. ft.



office, spanning



Private terraces and courtyard.



Striking, light filled double height reception.



Best in class end of trip facilities including showers, with changing, and drying room



Sustainable design to achieve NZEB standard, LEED Platinum and Museum, Galleries BER A3.



Excellent transport links with Luas, DART and Bus within walking distance



High profile 60 metres on to Fitzwilliam Street Lower.

Surrounded

amenities

and Bars.

by world class

Restaurants,

including Hotels,



Prime location which provides occupiers with the best of historic Georgian Dublin and the central business district.





Accommodation Schedule

First Floor	1,935 sq. m.	20,826 sq. ft.
Second Floor	2,327 sq. m.	25,052 sq. ft.
Total	4,262 sq. m.	45,878 sq. ft.













CGI for illustration purposes only





The Building

6

XX

Fitzwilliam 28 has been sympathetically designed to sit seamlessly into the surrounding Georgian street-scape. With accentuated outdoor space and natural light on all sides, the building should appeal to a universal audience.



Fitzwilliam 28 is located in the vibrant and bustling heart of Dublin, surrounded by business titans and hospitality heroes. Theatres, galleries and parks are on your doorstep, as well as an array of award-winning restaurants and Ireland's most prestigious hotels.



⁷ In The Heart of





Unrivaled Connectivity

PUBLIC TRANSPORT

DART & Mainline	15 min walk	
Luas Green Line	12 min walk	
Luas Red Line	20 min walk	
Dublin Bus	2 min walk	<u>ж</u>
Dublinbikes	3 min walk	d to
Aircoach	12 min walk	×

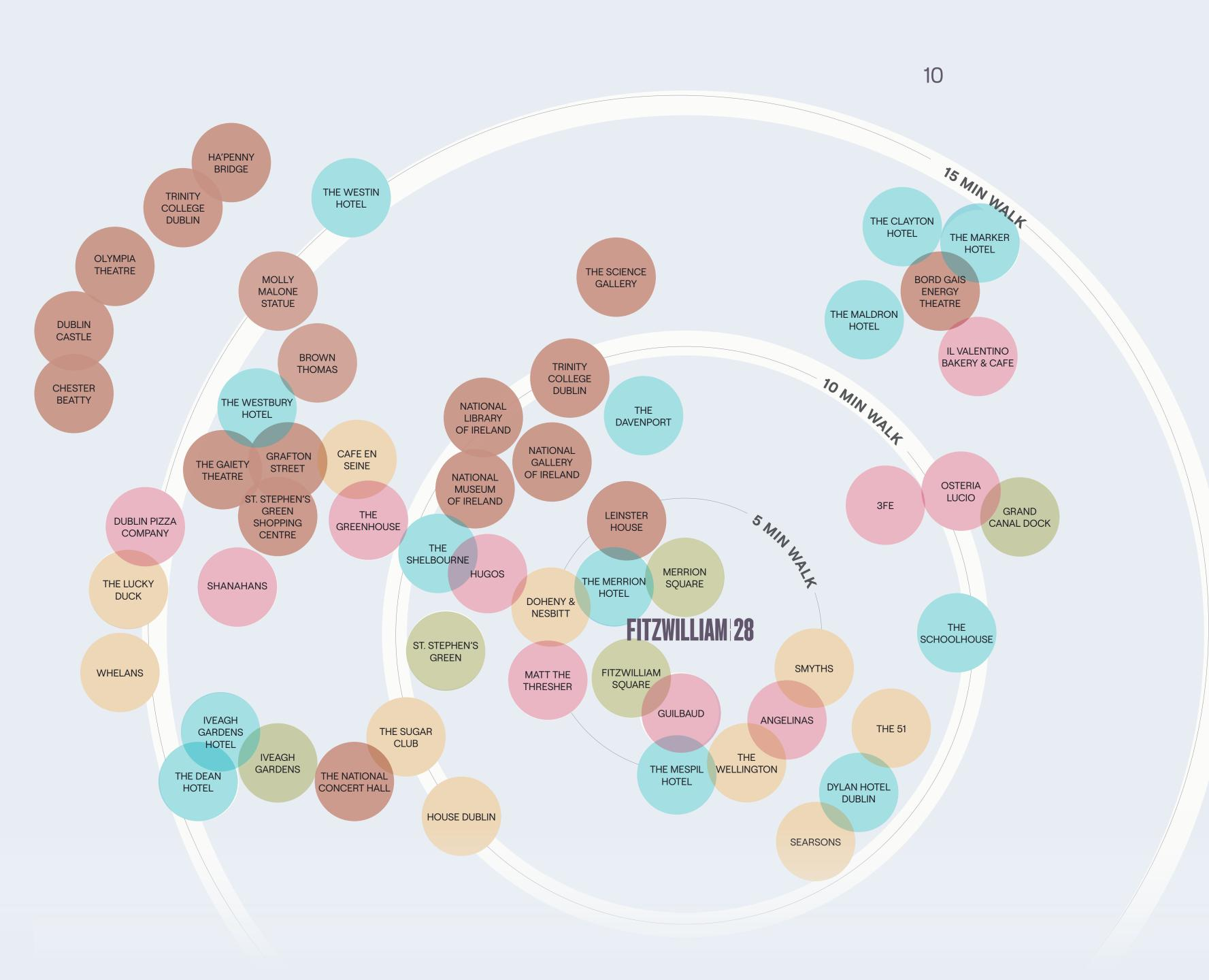
DRIVING TIMES

Dublin Airport	28 min
Dublin Port	15 min
Dublin Docklands	6 min



Proven Location

- 1. The National Maternity Hospital
- 2. ESB Head Office
- 3. DLA Piper
- 4. ServiceNow Ireland
- 5. Amazon Ireland
- 6. Huawei Technologies
- 7. Sky Ireland
- 8. BDO
- 9. LinkedIn Ireland
- 10. Standard Life
- 11. KPMG Ireland
- 12. Arthur Cox LLP
- 13. Deloitte
- 14. Eversheds Sutherland
- 15. EY
- 16. Bank of America
- 17. Government Buildings
- 18. Department of Finance
- 19. Department of Foreign Affairs
- 20. Department Of Justice
- 21. Department of Health
- 22. Dentons
- 23. Google
- 24. Twitter
- 25. Dublin Passport Office
- 26. Crowe Ireland
- 27. Bank of Ireland
- 28. European Commission



Endless Choice Within Easy Reach

2 MIN





个

MERRION SQUARE

GOVERNMENT BUILDINGS

ST. STEPHEN'S GREEN

12 MINS GRAFTON STREET

PARKS


LANDMARKS

HOTELS


RESTAURANTS AND CAFES

BARS











Wellness considerations are the cornerstone of the building design










High Quality Tenant Facilities







FITZWILLIAM 28 First Floor

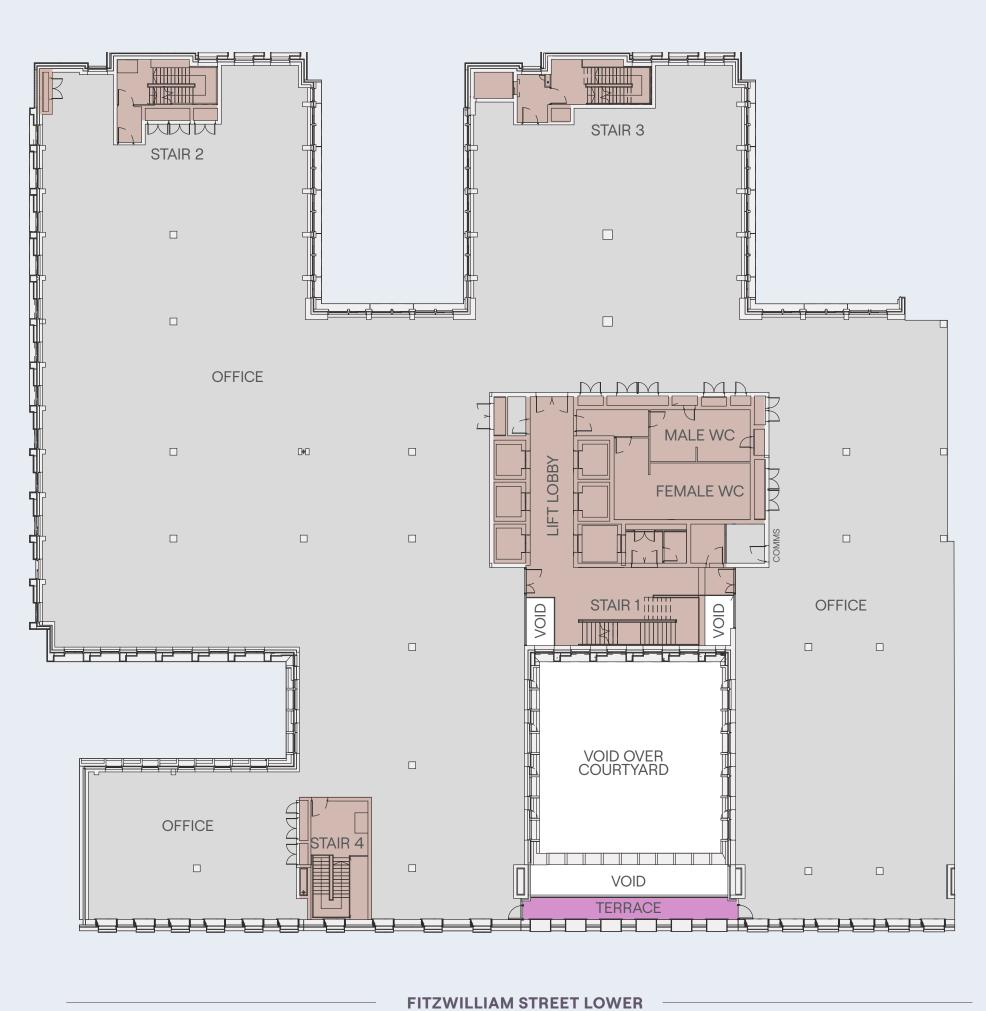
╚═╘═┟═┟═╞ STAIR 3 , www STAIR 2 OFFICE ╚╕╺╒╗╼╤╸ └╌╤╾╍┋┲╼┎╤═ MM ML OFFICE OFFICE MALE WC FEMALE WC STAIR 1 RECEPTION GALLERY VOID OVER RECEPTION VOID OVER COURTYARD ╤<u>╀╾╍</u>╟╾╍╢╴╢ OFFICE OFFICE

JAMES STREET EAST

FITZWILLIAM STREET LOWER

<u>╇</u><u>┥</u> <u>┥</u>

Second Floor



JAMES STREET EAST

Test Fit: First Floor

STAFF WORKSPACE

Typical Desks: 52 (800X1600MM) Alt. Workpoints: 74 CEO Office: 1 4PP Meeting Room: 4 8PP Meeting Room: 1 1PP Focus Booth: 4 2PP Phone Room: 2 2PP Pods: 6 1PP Pods: 3 Furniture Store: 1 Comms Room: 1

STAFF CAFFE

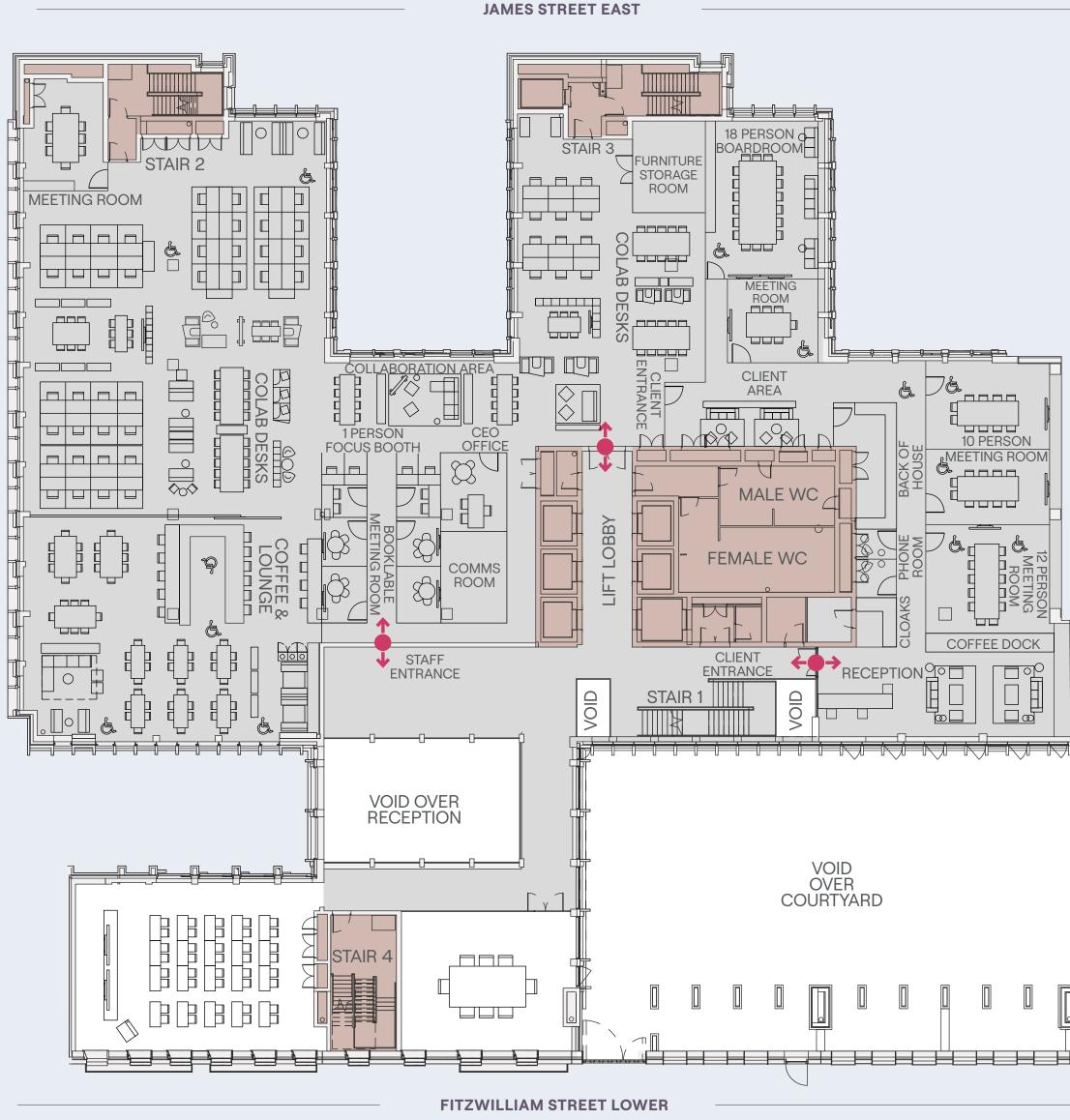
MK:1 Seating: 103

CLIENT SPACE

18+ PP Boardroom: 1 12PP Meeting Room: 1 10PP Meeting Room: 2 7PP Meeting Room: 1 Luggage/Cloaks: 1 Phone Rooms: 2 2 Person Reception: 1 Client Lounge: 2 Client Coffee Dock: 1 B.O.H Kitchen: 1

TOTAL WORKING POINTS : 126

Floorplans





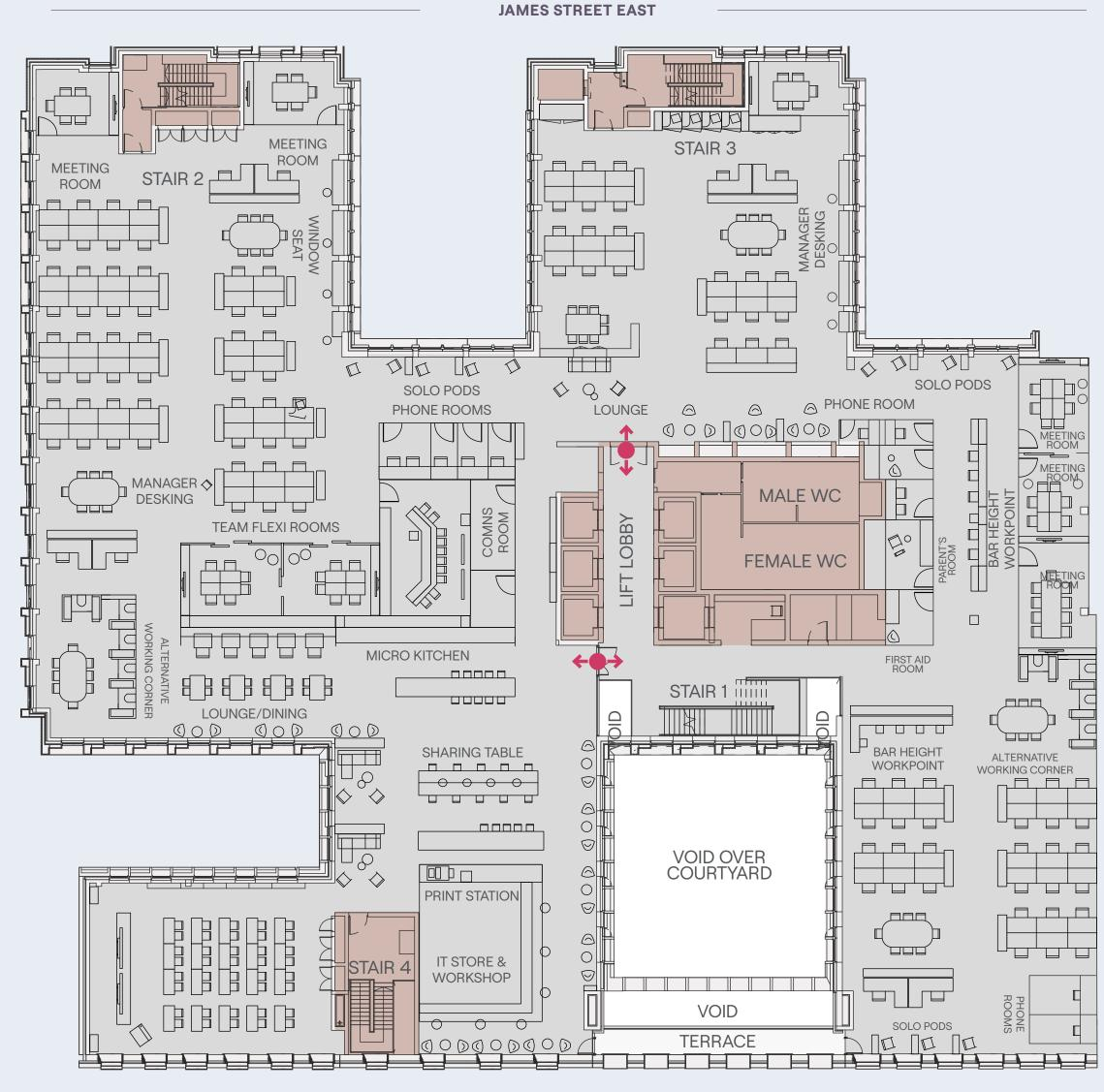
Test Fit: Second Floor

STAFF WORKSPACE

Alt. Workpoints: 80 IT Store & Workshop: 1 Manager Desk: 8 Open Meeting Table: 7 1 PP Phone Room: 8 2 PP Phone Room: 1 Phone Booth: 4 5PP Meeting Room: 3 9PP Meeting Room: 1 Innovation Lab: 1 (40 capacity) Flex Room: 4 18 P Team Sync: 1 Lounge Seats: 44 Unplugged Room: 1 Comms Room: 1 Store Room: 2 First Aid Room: 1 Parents Room: 1 Lockers: 111 Cloaks Store: 6 Print Station: 1

TOTAL DESKS (800X1800MM): 111 TOTAL MEETING ROOM SEAT: 85

Floorplans



FITZWILLIAM STREET LOWER

Occupancy

 Means of Escape 	1:6
 Lift Provision 	1:8
(Excellent Performance)	
 Internal Climate 	1:8
 Sanitary Provision 	1:8

Floor Loadings

- Office Floors 4 kN/m² (+1 kN/m² allowance
- for partitions) • Lift Lobbies & Toilet Area 5kN/m²
- Plant Rooms
- Suspended floors:
- 7.5kN/m2 - Basement (B3 Level): 25kN/m2

Floor Heights

- Reception Floor to Ceiling
- 7.1m (Central Void)
- 3.85m (Beneath Galleries)
- Office Slab to Slab
- 3.85m
- Office Floor to Floor 3.85m (Min)
- Office Floor to Ceiling (Suspended): 2.84m min
- Raised Access Floor Zone 200mm min
- Ceiling Services Zone 450mm min

Planning Grid

• 1.5m x 1.5m

Structural Grid

• Varies 9x9, 9x7.5, 9 x 6, 7.5x7.5 & 7x6

Structure

• In-situ concrete frame, flat slab,two-way span

External Finishes

Façades

Brick, Pre-Cast Concrete – granite aggregate with a grit-blasted finish, Aluminium Curtain Walling and Windows with PPC Finish, Steel Windows with PPC Finish (Fitzwilliam Street Lower and Baggot Street Lower).

• Roof

Bituminous Membranes, hard and soft landscaping,Granite Paving.

Balconies

Bituminous Membranes, Granite Paving.

Main Entrance Door:

Full height feature 3-wing revolving door.

Toilets

• Walls

Natural stone, ceiling height mirrors over vanity units.

• Floors

Natural stone tiles.

Ceilings

Plaster ceiling, with recessed peripheral lighting detail and individual downlights. Low energy LED lighting throughout.

• Doors

Solid core doors laminated both faces with hardwood edge trim, fire-rated as necessary. Ironmongery in brushed stainless steel finish with access control as required.

• Vanity Unit

Natural stone feature hand wash trough and motion controlled mixer taps.

Bespoke mirror over, incorporating under mirror illumination.

Sanitary Fittings

Wall-hung WC pans and urinals with concealed cisterns. Low water use fittings, automatic water shut-off provided.

Cubicle System

Veneered timber cubicle and door system with veneered access duct wall behind WCs.

Mechanical Services:

• Air Conditioning System

Reception Area: is provided with fan coil based cooling along with the lift lobbies and associated breakout area on the first floor. The reception area is also capable of operating in a natural ventilation mode by use of stack ventilation through the adjacent accommodation stairs.

Office Areas:

• Fresh air provided by two central AHU's in plant area.

• Exhaust air extracted via ceiling plenum. Heat recovery is incorporated.• Fresh air provided by two central

• A variable volume fresh air system is provided to ensure the appropriate volume of fresh air is provided to each tenant area and to allow the system to be turned off when not required.

• The office space is cooled and heated by a Fan Coil System located in the ceiling void.

• The office space is cooled and heated by a Fan Showers

Fresh air and extract is provided by central air handling plant.

• The central unit includes heat recovery and variable speed fan control.

Hybrid Ventilation

• The building has been designed to be capable of being fitted out with a modern hybrid ventilation strategy if required. The building can support the use of natural ventilation used in conjunction with active systems to notably reduce the buildings environmental impact. There are a wide range of options available that can take advantage of this provision ranging from the provision of a night cooling function for a traditional air conditioned fit out to a full hybrid solution. • Design Parameter

1:8 & 21oC

• Building Management System

Full digital management system for Landlord areas which will interface with Tenant BMS systems.

Electrical Services • Design Criteria

Individually metered electricity supplies on each floor. Underfloor busbar power

distribution system for flexibility. Array of Floorboxes (1/8m2) with socket outlet provision throughout, with associated underfloor LV and ELV cable containment systems.

Lighting Control

Fully automatic lighting control system with daylight dimming and presence / absence detection.

Standby Power

Only Landlord Fire Fighting Systems presently. Communication

Riser access to all Tenant floor from Street level for incoming telecoms services providers. Communication underfloor cable containment systems throughout.

Protective Services Installations

• Fire Alarm System

Full Open Protocol Analogue Addressable Fire Detection & Alarm system throughout, integrated with the Landlord System to comply with IS 3218:2013.

Security Alarm System

Integrated Landlord Security Systems (CCTV, Access Control, Turnstiles, and Intruder Alarm).

• Earthing & Lightning Protection

Full Lightning Protection System provided with integrated surge protection to comply with BS EN 62305.

Specification

Sustainability

 BREEAM Rating BREEAM Excellent.

- Energy Rating BER A3.
- Near Zero Carbon Compliant To the draft Part L 2017.
- Zero Local Emissions The building is capable of supporting a zero local emissions fit-out strategy.
- Additional Features
- Recovered groundwater
- Hybrid ventilation options
- Heat pump based heating
- Heat pump based recovery
- Heat recovery for domestic hot water
- Phase change cooling store
- Low water use fittings
- LED lighting throughout Landlord areas
- Mixed mode ventilated car park to reduce ventilation energy usage
- Landscaped courtyards and roof spaces offering quality biodiversity range
- Excellent levels of natural daylight
- Excellent cyclist facilities

- Within close proximity of excellent public transport facilities and local amenities







≣↓

Raised access floors 2.84m floor to ceiling height



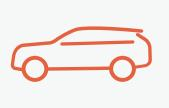
Four pipe fan coil air conditioning



37 showers, 222 lockers & drying room



6 x 21 – person passenger lifts plus goods lift



8 secure basement car parking spaces





Private terraces & courtyard gardens



Light filled courtyard



Shared access to 230 bicycle parking spaces

Sustainability Credentials













Important Notice: Savills Commercial (Ireland) Limited and the Vendor/Lessor give note that the particulars and information contained in this brochure do not form any part of any offer or contract and are for guidance only. The particulars, descriptions, dimensions, references to condition, permissions or licences for use or occupation, access and any other details, such as prices, rents or any other outgoings are for guidance only and are subject to change. Maps and plans are not to scale and measurements are approximate. Whilst care has been taken in the preparation of this brochure intending purchasers, Lessees or any third party should not rely on particulars and information contained in this brochure as statements of fact but must satisfy themselves as to the accuracy of details given to them. Neither Savills Ireland nor any of its employees have any authority to make or give any representation or warranty (express or implied) in relation to the property and neither Savills Ireland nor any of its employees nor the vendor or lessor shall be liable for any loss suffered by an intending purchaser/Lessees or any third party arising from the particulars or information contained in this brochure. This brochure is issued by Savills Ireland on the understanding that any negotiations relating to the property are conducted through it.

savills

Shane Duffy

Director **Office Agency** +353 87 782 6357 shane.duffy@savills.ie Licence: 002233-004898

Conor Egan

Associate Director Office Agency +353 83 180 8344 conor.egan@savills.ie Licence: 002233-005539

